


The ICO fever An overview of a new funding era

What is an ICO?

- Not an IPO
- Not a way to scam investors
- Not an MVP validator
- Not a way to buy shares or ownership in a company



What is an ICO?



A decentralised way to fund a product



Raise money quicker than using traditional investment mechanisms




Helps building a community driven crypto currency or token



Offers equal investment opportunities for everyone





We make no claims to the value of any of these projects.

What's happening now



160 ongoing ICO's or TGE's*



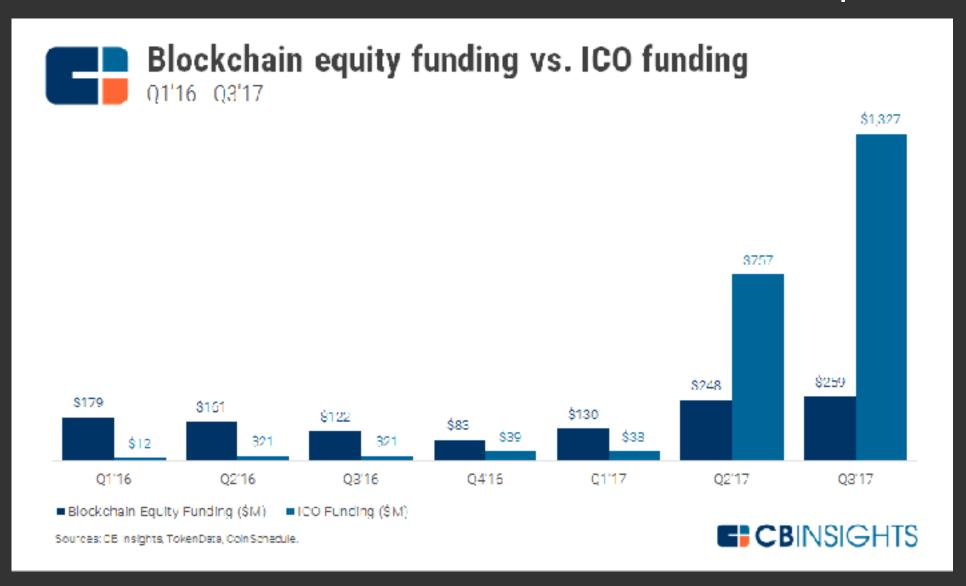
Total Market Cap: \$ 184,587,292,357.00 for 1.244 coins or tokens **



FUD and backlash from banks, financial institutions and governments

* coinschedule.com ** coinmarketcap.com

# #	Name	Symbol	Market Cap	Price	Circulating Supply	Volume (24h)	% 1h	% 24h	% 7d
1	Bitcoin	втс	\$109,925,994,647	\$6599.11	16,657,700	\$2,885,830,000	0.76%	6.58%	18.76%
2	→ Ethereum	ETH	\$28,479,992,212	\$298.36	95,454,809	\$441,448,000	-1.26%	-3.32%	0.28%
3	Bitcoin Cash	всн	\$8,165,581,196	\$487.43	16,752,213	\$831,183,000	-0.75%	9.36%	48.16%
4	Ripple	XRP	\$7,643,038,997	\$0.198358	38,531,538,922 *	\$53,580,500	-0.51%	-2.29%	-3.21%
5	Litecoin	LTC	\$2,951,642,074	\$55.03	53,632,382	\$110,893,000	-0.70%	-2.49%	-0.52%
6	Dash	DASH	\$2,126,114,786	\$277.70	7,656,102	\$54,720,600	-0.34%	-1.58%	-3.77%
7	BitConnect	всс	\$1,799,476,766	\$245.03	7,343,754	\$21,159,100	0.75%	6.61%	24.83%
В	NEO NEO	NEO	\$1,747,076,500	\$26.88	65,000,000 *	\$73,431,000	-0.16%	-7.04%	-8.26%
9	■ NEM	XEM	\$1,609,488,000	\$0.178832	8,999,999,999 *	\$6,486,180	0.34%	-9.19%	-13.71%
10	Monero	XMR	\$1,329,024,814	\$86.89	15,295,046	\$32,925,200	-0.44%	-1.79%	-0.85%



Legitimate ICO characteristics*



a relationship between the amount of money raised and the complexity of the project



a very clear use case that requires the decentralization approach brought by blockchain technology



a reasonable valuation based on the size of the opportunity being pursued



a credible team



the technology has been built, at least to a point where it is demonstrable





Most active blockchain VCs

Ranked by number of portfolio companies. 2012 – 2017 YTD (10/08/2017)

Rank	Venture Investor	
1	Digital Currency Group	
2	Blockchain Capital	
3	Pantera Capital	
4	Draper Associates	
5	500 Startups	
5	RRE Ventures	
5	Fenbushi Capital	
8	Andreessen Horowitz	
8	Plug and Play Ventures	
10	Liberty City Ventures	
10	Union Square Ventures	
10	FuturePerfect Ventures	



^{*} http://avc.com/2017/10/i-scam-yous/

What's next?



Academic research*



Fewer scams



Standards and regulations (US, China, EU)



Mainstream adoption of blockchain technologies

^{*} https://cointelegraph.com/news/next-generation-of-tech-geniuses-signing-up-to-study-cryptocurrencies http://www.veritasdd.com





Thank you!

Sebastian Cochinescu
Co-founder & CIO @ CyberSwarm Inc.
PhD candidate on blockchain studies
sebastian@cyber-swarm.net
twitter.com/cochinescu